# Languages, Literacy and Communication

## English



## Y7 Survival

## Y7 Survival Creative Challenge Tasks

Produce a video providing tips on how to survive starting High School.

Vlog Or

Play

Script

Produce a video providing tips on how to survive

Lockdown 2020.

Advert Design a poster for a new videogame called 'Survivor.'

Narrative Write a poem or short story (one side of A4) entitled: We Survived!


Perform and record a mime which tells the story of something you have survived.


Or

Write a scene between two characters discussing surviving an incident on holiday.









### Shipwrecked – extreme survival

Task: Imagine you have been shipwrecked on an uninhabited island, somewhere in the Pacific ocean. It's very hot, and you need to decide what you're going to do to survive. Compile a list of 6 things you need to do and prioritise the most important.

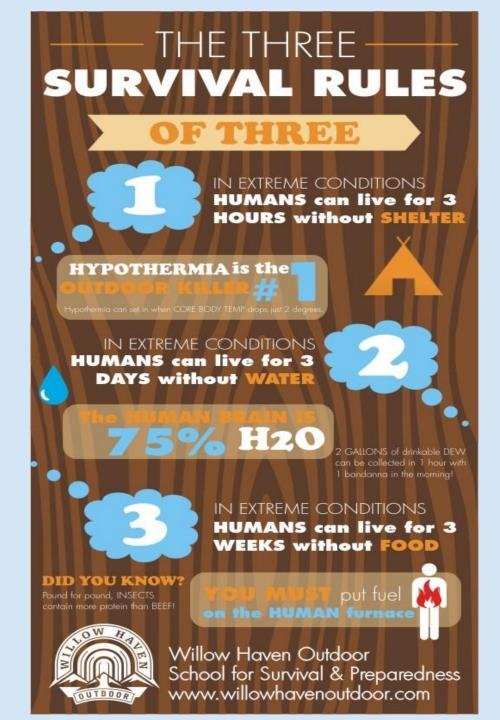




## Shipwrecked – extreme survival

 Take a close look at this infographic. Would you like to change your survival order of priority?

 Quickly make any changes needed in your priority tower.





### Writing task - Create your own instruction booklet:

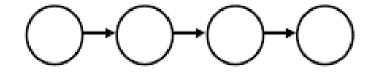
#### 'Stranded on a desert island - how to survive.'

- ✓ Your instruction text should be aimed at year 7 pupils. It should offer advice but also be lively/friendly in tone.
- ✓ Consider including a range of practical tips and advice for surviving three weeks stranded on a desert island before you are rescued.
- ✓ Use some of the <u>connectives</u> below to INSTRUCT the reader, step by step.

FIRST, NEXT, THEN, SECONDLY, BEFORE, GRADUALLY, MEANWHILE, LATER, ONCE, AFTER, WHILE, FINALLY, EVENTUALLY, LASTLY, AND, AS WELL AS, ALSO, TOO, AGAIN, IN ADDITION

#### Instruction text

tells how to do or make something.



It is usually sequential.



#### PLAN YOUR WORK: 'Stranded on a desert island – how to survive.'



of your guide. How could you make sure the instructions are clear for the reader be sure that they understand?



## Writing task – Instruction booklet

How successful were you?

Use this checklist to self-assess your work.





#### **SUCCESS CRITERIA**

#### Challenging

- ✓ Begin by introducing the purpose of your text
- ✓ Organise ideas clearly in steps
- ✓ Use the correct layout for the instruction booklet
- ✓ Use imperatives (commands)
- ✓ Use adjectives and adverbs for precision

#### **More Challenging**

- ✓ Give reasons to support your instructions
- ✓ Develop some points in greater detail to support your point of view
- ✓ Writing should be mainly accurate

#### **Most Challenging**

- ✓ Research the topic. Can you find the opinions of experts to add to/support your advice?
- ✓ Remember, writing at the highest level will be convincing and almost error-free

#### **WAGOLL**

**Discuss:** Why are some words in green and some in blue? What do they tell you about writing an effective set of instructions?

### HOW TO SURVIVE ON A DESERT ISLAND

If you ever find yourself stranded on a desert island then your main concern will be how to survive without all your creature comforts (such as a nice house, TV, food cupboard, a kitchen...) Well, worry no longer this guide will tell you everything you need to know about staying alive until you are finally rescued.

#### **SHELTER**

Firstly, you will need somewhere to 'live' whilst on the island to shelter you from the elements; hot sun, wind and rain. You will need to build yourself a small hut or den. You should begin by gathering up as much wood as you can find; logs and twigs. Next, you need to find mud and water as this will act as a cement to fill gaps in the wood. Lastly, collect leaves and fronds that you can use to make a roof for your shelter. The best approach is to make a teepee shape with the longer logs. Next, weave the smaller twigs and branches between them. Mix the mud and water together to make a thick paste. Block up any big gaps with the muddy mixture. Finally, add leaves to help make the roof more water resistant.

#### **FOOD & WATER**

After you have created your accommodation you must find food and water as you will not be able to survive without them. Begin by locating a fresh water source such as a stream or river. If you have anything that can be used as a container then use it to collect any rainwater. It is vital you stay hydrated. Then, you will need to eat. Start by gathering berries, fruits, coconuts and nuts just to sustain you. You will be able to move onto to hunting for fish and animals once you have become accustomed to life on the island.







WINCHESTER

### **DCF Challenge!**

**WAGOLLs:** 



Choose one of the ways in which you could help tackle homelessness in your community.

Create a **poster** using **Canva.com** encouraging people to work together and help those in need.

Eye catching colours

Make up a slogan

Include important information such as dates, location and contact details







#### **Success Criteria**

- Include **important information** (dates, contact details, etc.)
- Include a **slogan** and a **hashtag Digital Skills:**
- Include a consistent colour **scheme** for text and backgrounds
- Include a clear **layout** for information (e.g. heading, subheadings, paragraphs, bullet points, bold text, underlining, text alignments, etc.)
- Include a clear awareness of purpose and target audience

Create a hashtaq!

