Name:

Exam Style Questions



Ensure you have: Pencil, pen, ruler, protractor, pair of compasses and eraser

You may use tracing paper if needed

Guidance

- 1. Read each question carefully before you begin answering it.
- 2. Don't spend too long on one question.
- 3. Attempt every question.
- 4. Check your answers seem right.
- 5. Always show your workings

Revision for this topic

www.corbettmaths.com/contents

Video 241

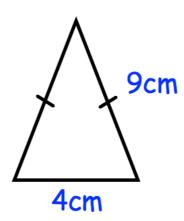


1.	Shown below is a rectangle.		
	6cm	Not drawn accurately	
		2cm	
	Work out the perimeter of the rectangle Include suitable units.		
2.	Shown below is a square.		(2)
	3cm	Not drawn accurately	
	Work out the perimeter of the square. Include suitable units.		
			(2)

3.	Shown below is an equilateral triangle. The state of the
	Work out the perimeter of the triangle. Include suitable units.
	(2)
4.	A rectangle has a perimeter of 32cm. Write down a possible pair of values for its length and width.
	Length:cm Width:cm (1)
5.	A rectangle has a perimeter of 20cm.
20 0 20 0 20 0 0 0 0 0 0 0 0 0 0 0 0 0 0	Write down a possible pair of values for its length and width.
	Length:cm Width:cm (1)

6. Shown below is an isosceles triangle.

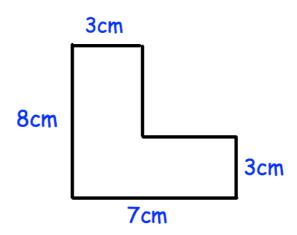




Calculate the perimeter of the triangle.

.....cm (2)

7.

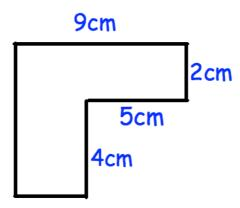


Calculate the perimeter of the shape above.

.....cm

8.



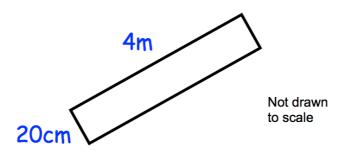


Calculate the perimeter of the shape above.

.....cm (2)

9. Shown below is a rectangle.





Work out the perimeter.
Give your answer in centimetres.

.....cm

10.	The perimeter of a parallelogram is 17cm. The length of each long side is 5cm.
	Work out the length of each short side.
	cm (2)
11.	The perimeter of the rectangle and the square are the same.
X	15cm
	Find the width of the rectangle, x.
	cm

12.	

The length of a rectangle is 13.6 cm

The perimeter of the rectangle is 37.8cm

13.6cm	_
	width

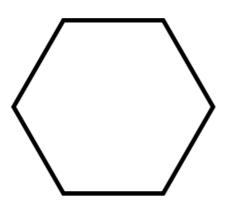
Calculate the width of the rectangle.

 cm
(3)

13. The regular hexagon is drawn accurately.



The regular riexagen to aranni accurately.



Drawn accurately

Find the perimeter of the hexagon.

															C	r	Υ	1	


Shown below is an equilateral triangle with side length 6cm. (a) Find the perimeter of the triangle.cm (1) Three equilateral triangles, each with side length 6cm, are put together to make one larger shape. Jemima says that the perimeter of the larger shape will be three times the perimeter of one of the triangles. (b) Explain why Jemima is wrong. **(2)**




9cm 9cm to scale

11cm 8cm

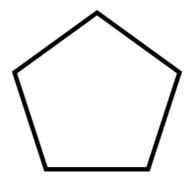
(a) Name the shape above.



(b) Find the perimeter of the shape.




(c) The diagram shows a regular pentagon.



The perimeter of the pentagon is equal to the perimeter of the shape above.

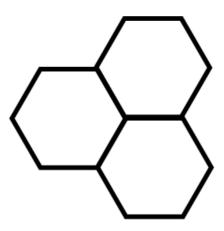
Work out the length of one side of the pentagon.



16.	Below is a table top.
	The length of the table is 40cm more than the width of the table. The perimeter of the table top is 4.2 metres.
	Find the size of the length and width of the table.
	length:cm
	width:cm (4)

17. Three regular hexagons are put together to make a larger shape.





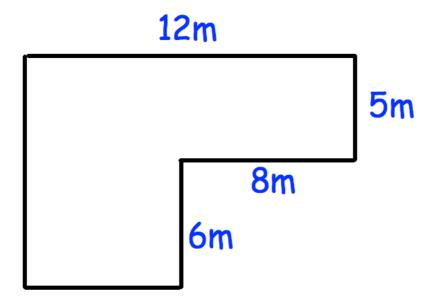
The perimeter of one of the regular hexagons is 18cm.

Find the perimeter of the larger shape.

(3)

18. Mr Jones is a chicken farmer.





He wants to build a new fence around the chicken enclosure. Each metre of fencing will cost £7.99

Work out the cost of the new fence.

												((4	Ļ)

25 0 0 0 0 0 0 0 0 0 0 0 0 0 0 0 0 0 0 0	
	Each rectangle is twice as long as each square. The perimeter of each square is 22cm.
	Calculate the perimeter of the design.
	cm
	(4)

A design is made from some identical rectangles and identical squares.

19.